

The craft design TV with Loewe dual channel dr+

High performance OLED module designed, engineered and tailored by Loewe in Kronach Dual channel dr+ system with double triple tuner and SSD for multi view and multi recording Full support of 4x HDMI 2.1 and Ultra HD @ 144 Hz VRR for high-speed gaming Rich variety of smart streaming apps and VOD services with Tizen OS Powerful integrated sound bar for superior audio performance Optional ultra-slim wall mount or motorized floor stand Sophisticated design with real materials and magic moments of light and motion prime video NETFLIX **P**YouTube Samsung TV Plus Disna



LOEWE. was found by the Loewe brothers as Radio Frequenz GmbH in Berlin in 1923. Today we still design, develop and produce consumer electronics - Made in Germany.





The craft design TV with Loewe dual channel dr+



Home-made OLED module

The latest generation and technology of OLED open cells with master black polarizer offer highest brightness and unparalleled motion picture performance in Ultra HD resolution.

The OLED module is designed, engineered and tailored by Loewe in Kronach with alu-compound back-forming, massive alu frame and real concrete or aluminum back-cover.

Pre-calibrated in our factory and supporting HDR 10+ Adaptive, these displays meet all relevant filmmaker picture and colour standards for a perfectly natural and impressive movie reproduction.



Loewe dual channel dr+

Equipped with a dual channel chassis, double tripletuners and a large SSD, the Loewe dr+ system offers multiple viewing and recording possibilities from EPG programmed recording to spontaneous timeshift functions.

Tuners for DVB-T2/C/S2 HD and a easy accessible CI slot support various reception and recording scenarios. The Solid State Drive is perfect for video applications and both energy efficient, extra fast and absolutely noise-less for maximum comfort.

۲	Explore your favourite content quickly and easily
۹	Everything you want is here - enjoy a range of apps and content with Smart Hub.
53	
ŵ	For You Live Apps
	Ref Research For
=	🎂 xmu 🥪 🛲 🚥 掛 5 🗪 📾 👓 🕶 🤤

Tizen OS

The premium Tizen OS version 8 is a most convenient and fast smart operating system. The app store offers an extra-large selection of smart apps and a rich variety of video-on-demand services, including e.g. Netflix, YouTube, Disney+ and more.

The system is also compatible with advanced networking features: The support of broad-used dlna, Miracast and others allow comfortable content sharing and control via the home network.

Flexible connectivity with HDMI 2.1 including Ultra HD @ 144 Hz VRR ensures full support of latest game consoles on all four HDMI inputs.



Integrated sound bar and magic.light

An impressive 80 watts front-firing soundbar behind a high-gloss black spray painted metal speaker grill in harmony together with the Loewe signature.ring and the Loewe magic.light - for a discretely welcome and farewell animation or an atmospheric illumination during movie watching.

Simply adjust it as desired in any colour of the rainbow, at different brightness and saturation levels, by the touch of a button on the Loewe stellar remote.



Design craftsmanship

Sophisticated craft design and clever construction details from the in-house Loewe design and innovation studio.

Created with selected real materials like a four-sided brushed full aluminum frame in a diamond-cut shape, real glas-fiber enforced concrete or aluminum on the back panel and a rotatable table stand made of massive aluminum with a fine hairline-brushed finish. The real concrete back-cover gives each TV its unique fingerprint.

Cooled lava is milled into the finest rock flour to colour the concrete black. It is then additionally protected by a separately applied coating of sealer. The fine brushed aluminium profile of the display frame is anodised in a special process to a glossy black finish.



Sophisticated setup solutions

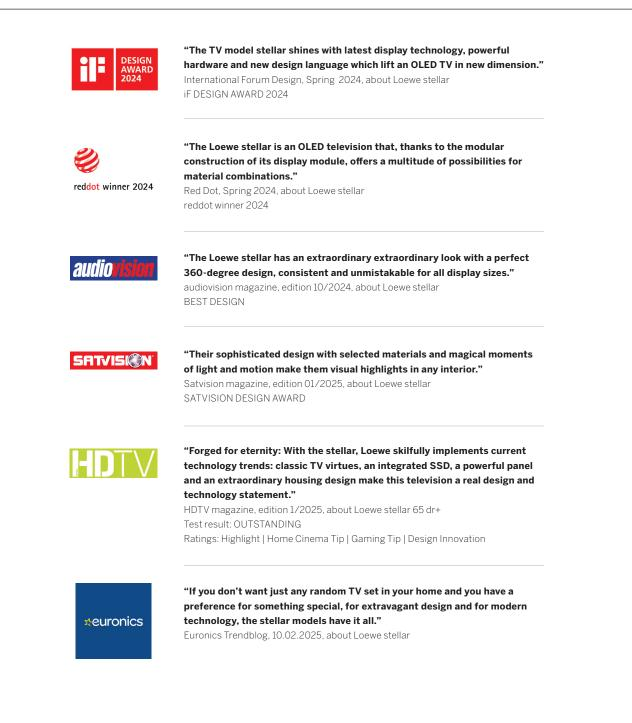
The Loewe magic.motion feature rotates the TV set on the motorized optional Loewe floor stand motor stellar by a touch of a button on the remote control up to 45° left or right - absolutely silently and smooth.

Of course the floor stand is also made of massive aluminum with a fine hairline-brushed finish. The optional floor2ceiling stand creates a spectacular free-floating 360° presentation, the wall mount stellar allows an extra slim wall solution.

All connections are hidden, and all cables are well guided and hidden by the integrated cable management plus cable covers in the all black rear cabinet. The solid VESA bolts support any mounting solution.


The craft design TV with Loewe dual channel dr+

Achievements



The craft design TV with Loewe dual channel dr+

Achievements



The craft design TV with Loewe dual channel dr+

ΤV

Loewe stellar 42-65

Model Article Scope of delivery includes TV set with integrated sound bar and table stand alu black + lava stellar 65: W* x H x PD / TD = 146,8 x 94,0 x 4,7 / 27,5 stellar 65 63470 stellar 55: W* x H x PD / TD = 124,9 x 81,7 x 4,7 / 27,5 stellar 55 63469 stellar 48: W* x H x PD / TD = 109,3 x 72,9 x 4,7 / 19,5 stellar 42: W* x H x PD / TD = 95,8 x 65,4 x 4,7 / 19,5 stellar 48 63466 table stand manually rotatable (+/- 45°), concealed cable routing stellar 42 63465



Subwoofer

Loewe klang sub1 Active wireless subwoofer to complement the TV



60610 basalt grey klang sub1

Dimensions in cm: W = width, H = height, PD = product depth, TD = total depth. Technical modifications and errors excepted. * In the area of the side-mounted Loewe clip, the width of the TV set may increase by up to 1 cm, depending on the type of set.

The craft design TV with Loewe dual channel dr+

Setup solutions

Stand solutions

floor stand motor stellar

stellar 65: W* x H x PD / TD = 146,8 x 133,2 x 4,7 / 49,1 stellar 55: W* x H x PD / TD = 124,9 x 120,9 x 4,7 / 35,2 stellar 48: W* x H x PD / TD = 109,3 x 112,1 x 4,7 / 35,2 stellar 42: W* x H x PD / TD = 95,8 x 104,6 x 4,7 / 35,2 motorized rotatable (+/- 45°), concealed cable routing

floor2ceiling stand


stellar 65: W* x H x PD / TD = 146,8 x 220-290 x 4,7 / 15,6 stellar 55: W* x H x PD / TD = 124,9 x 220-290 x 4,7 / 15,6 stellar 48: W* x H x PD / TD = 109,3 x 220-290 x 4,7 / 15,6 stellar 42: W* x H x PD / TD = 95,8 x 220-290 x 4,7 / 15,6 manually rotatable (+/- 110°), concealed cable routing, height adjustable (220-290 cm)

floor stand flex

 $\begin{array}{l} \mbox{stellar 65: } W^* \times H \times PD \ / \ TD = 146.8 \times 129.8 \times 4.7 \ / \ 54.0 \\ \mbox{stellar 55: } W^* \times H \times PD \ / \ TD = 124.9 \times 117.5 \times 4.7 \ / \ 54.0 \\ \mbox{stellar 48: } W^* \times H \times PD \ / \ TD = 109.3 \times 108.7 \times 4.7 \ / \ 54.0 \\ \mbox{stellar 42: } W^* \times H \times PD \ / \ TD = 95.8 \times 101.2 \times 4.7 \ / \ 54.0 \\ \mbox{manually rotatable (+/- \ 45^{\circ}), concealed cable routing, \\ \mbox{with or without carrier for accessory tray or soundbar} \\ \end{array}$

floor stand universal

stellar 65: W* x H x PD / TD = 146,8 x 133,8 x 4,7 / 52,5 stellar 55: W* x H x PD / TD = 124,9 x 121,6 x 4,7 / 52,5 stellar 48: W* x H x PD / TD = 109,3 x 112,8 x 4,7 / 52,5 stellar 42: W* x H x PD / TD = 95,8 x 105,2 x 4,7 / 52,5 manually rotatable (+/- 45°), concealed cable routing



Dimensions in cm: W = width, H = height, PD = product depth, TD = total depth. Technical modifications and errors excepted. * In the area of the side-mounted Loewe clip, the width of the TV set may increase by up to 1 cm, depending on the type of set.

The craft design TV with Loewe dual channel dr+

Setup solutions

Wall solutions

wall mount stellar

stellar 65: W* x H x PD / TD = 146,8 x 88,8 x 4,7 / 6,5 stellar 55: W* x H x PD / TD = 124,9 x 76,5 x 4,7 / 6,5 stellar 48: W* x H x PD / TD = 109,3 x 67,7 x 4,7 / 6,5 stellar 42: W* x H x PD / TD = 95,8 x 60,2 x 4,7 / 6,5 flat and tiltable mounting

wall mount universal

stellar 65: W* x H x PD / TD = 146,8 x 88,8 x 4,7 / 9,0 stellar 55: W* x H x PD / TD = 124,9 x 76,5 x 4,7 / 9,0 stellar 48: W* x H x PD / TD = 109,3 x 67,7 x 4,7 / 9,0 stellar 42: W* x H x PD / TD = 95,8 x 60,2 x 4,7 / 9,0 tiltable mounting

wall mount slim 432

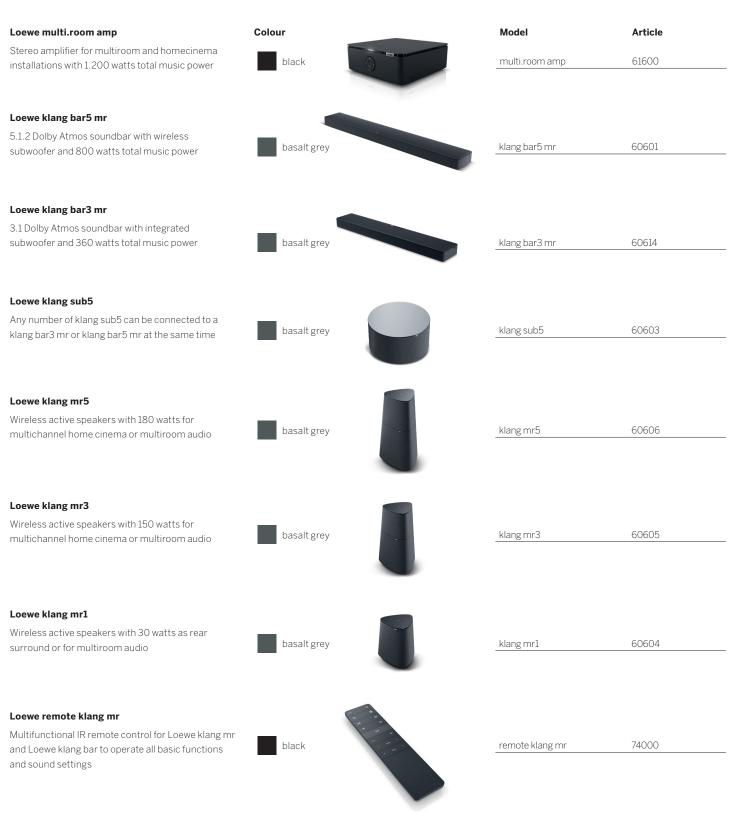
stellar 65: W* x H x PD / TD = 146,8 x 88,8 x 4,7 / 7,3 stellar 55: W* x H x PD / TD = 124,9 x 76,5 x 4,7 / 7,3 stellar 48: W* x H x PD / TD = 109,3 x 67,7 x 4,7 / 7,3 stellar 42: W* x H x PD / TD = 95,8 x 60,2 x 4,7 / 7,3 flat mounting



Dimensions in cm: W = width, H = height, PD = product depth, TD = total depth. Technical modifications and errors excepted. * In the area of the side-mounted Loewe clip, the width of the TV set may increase by up to 1 cm, depending on the type of set.

The craft design TV with Loewe dual channel dr+

System components



The craft design TV with Loewe dual channel dr+

Additional information

www.loewe.tv



my Loewe app



Your Loewe contact

We are happy to help personally.

Our Loewe Customer Care Center is here for you: Monday to Friday 09:00 – 17:00 o'clock ccc@loewe.de | 0049 9261 99 500

Your Loewe dealer

Technical Data Loewe stellar	65 dr+ alu black + lava	55 dr+ alu black + lava	48 dr+ alu black + lava	42 dr+ alu black + lava
Image				
Image Screen resolution (pixels)	Ultra HD (3840 x 2160)	Ultra HD (3840 x 2160)	Ultra HD (3840 x 2160)	Ultra HD (3840 x 2160)
Display technology	OLED (WRGB)	OLED (WRGB)	OLED (WRGB)	OLED (WRGB)
Screen diagonal (cm / inch) / Response time (ms)	164/65/1	139/55/1	121/48/1	106/42/1
Panel luminance* (ca. cd/m²) / Viewing angle (h/v)	1.500 / 120°	1.500 / 120°	800/120°	800/120°
Ultra HD scaling / Auto Dimming / Adaptive Contrast / 24p	•/•/•/•	•/•/•/•	•/•/•/•	•/•/•/•
HDR (HLG / HDR10 / HDR10+ / Dolby Vision™) / WCG	●/●/● (Adaptive)/—/ ●	●/●/● (Adaptive)/—/ ●	●/●/● (Adaptive)/—/ ●	●/●/● (Adaptive)/—/ ●
Receiption				
DVB-T2 / C / S2 / HD / Twin Tuner	•/•/•/•	•/•/•/•	•/•/•/•/•	•/•/•/•/•
DVB radio / DiSEqC / Unicable / Dual channel MPEG / MPEG2 / MPEG4 (H.264) / HEVC (H.265)	●/●/●/● ●/●/●/● (incl. H.266)	•/•/•/•	•/•/•/•	•/•/•/•
TV+ / Zattoo app / HD+ app	• (Samsung TV Plus) / • / —			
	• (Samsung (V) hus)/ •/	• (Samsung TVT hus)/ •/	• (Samsung FVF hus)/ •/	• (Samsung i vi ius)/ •/
Audio	220 (240 (10 (64)	220 / 240 / 10 / (4)	220 (240 (10 (54)	220 (240 (10 (54)
Output (ca. watts sine / music) / driver (active + passive) Acoustic speaker concept	2 x 20 / 2 x 40 / 10 (6 + 4) closed bar + p. membranes	2 x 20 / 2 x 40 / 10 (6 + 4) closed bar + p. membranes	2 x 20 / 2 x 40 / 10 (6 + 4) closed bar + p. membranes	2 x 20 / 2 x 40 / 10 (6 + 4) closed bar + p. membranes
Front firing / down firing / 2-channel crossover				closed bal + p. membranes ●/ — / ●
Dolby: Audio / Digital / Digital Plus / Atmos / DTS: HD	•/•/•/-	•/•/•/•/-	•/•/•/•/-	•/•/•/-
Class-D amp / Auto Volume / EQ / Dyn. Loudness	•/•/•/•	•/•/•/•	•/•/•/•	•/•/•/•
Operation and apps				
Chassis / os / languages (menu, help) / app store	SL9 / Tizen OS / 27 / •	SL9 / Tizen OS / 27 / •	SL9 / Tizen OS / 27 / •	SL9 / Tizen OS / 27 / •
my Loewe app / smart apps (all: Android + iOS)	SmartThings app	• / SmartThings app	• / SmartThings app	• / SmartThings app
Voice control: Alexa Skills / other	— / Bixby voice	— / Bixby voice	— / Bixby voice	— / Bixby voice
EPG / Number of stations in channel list	• / 10.000	•/10.000	•/10.000	• / 10.000
Mediatext (HbbTV) / Teletext / Splitscreen	•/•/•	•/•/•	•/•/•	•/•/•
Multi View / Multi Recording Parental Lock / Automatic turn-off / Timer	•/•	•/•	•/•	•/•
Software update (via USB / Internet) / Hotel Mode	•/•/-	•/•/-	•/•/-	•/•/-
Multimedia	•,•,•,		•, •,	
	170,000 / . / .	1TB SSD/o/o	1 TB SSD/o/o	1TB SSD/o/o
Loewe dr+: capacity / USB recording / timeshift Media player / dlna player / browser	1 TB SSD / • / •	•\•\•	•\•\•	•/•/• IIR22D101•
YouTube / Amazon / Netflix / Disney+ / Apple tv+	•/•/•/-	•/•/•/•/-	•/•/•/•/-	•/•/•/•/-
Connectivity and Interfaces				
Antenna IEC / satellite F / CI+ V1.4 ECP Slot	1/2/1	1/2/1	1/2/1	1/2/1
HDMI	4 x HDMI 2.1	4 x HDMI 2.1	4 x HDMI 2.1	4 x HDMI 2.1
HDMI UHD / ALLM / VRR	•/•/•(144 Hz)	• / • / • (144 Hz)	•/•/•(144 Hz)	• / • / • (144 Hz)
HDCP 2.2 / HDMI-CEC / ARC / eARC	•/•/•/•	•/•/•/•	•/•/•/•	•/•/•/•
USB-A: number x power	1 x 1,0 A, 1 x 2,0 A	1 x 1,0 A, 1 x 2,0 A	1 x 1,0 A, 1 x 2,0 A	1 x 1,0 A, 1 x 2,0 A
USB-C: number x power	2 x 1,0A	2 x 1,0A	2 x 1,0A	2 x 1,0A
Bluetooth / Wake on BT / Miracast / AirPlay	•/•/•/—	•/•/•/-	•/•/•/-	•/•/•/—
LAN / WLAN (Wi-Fi) / Wake on IP / DTS Play-Fi	•/•/•/-	•/•/•/-	•/•/•/-	•/•/•/-
TOSLINK / center in / cube plug stereo Audio out control: fix / variable / sub (3.5 mm)	•/-/- -/•/•	•/-/- -/•/•	•/-/- -/•/•	•/-/-
Loewe magic.light / magic.motion	• / • (via USB-A 2,0A)	• / • (via USB-A 2,0A)	• / • (via USB-A 2,0A)	• / • (via USB-A 2,0A)
Home automation / Control4 / Crestron	 (via SmartThings) / — / — 	 (via SmartThings) / — / — 	 (via SmartThings) / — / — 	 (via SmartThings) / — / —
Power socket	C17 (D type)	C17 (D type)	C17 (D type)	C17 (D type)
Energy				
EU energy efficiency class: SDR (EEI) / HDR (EEI)	F / F	F / F	F/G	F/G
EPREL registration No.: https://eprel.ec.europa.eu	1977964	1977960	1977957	1977954
Mains voltages / Power switch / Off mode (watts)	220-240V, 50 / 60 Hz / • / 0,0	220-240V, 50 / 60 Hz / • / 0,0	220-240V, 50 / 60 Hz / • / 0,0	220-240V, 50 / 60 Hz / • / 0,0
Energy consumption SDR / HDR (ca. kWh/1000h)	77 / 92	63 / 76	52/63	47 / 54
Power consumption max. @ audio 1/8 volume (watts)	400	300	200	170
Power consumption standby / network standby (watts)	0,4 / 0,7	0,4 / 0,7	0,4 / 0,7	0,4 / 0,7
Dimensions (* incl. signature flag: ca. 1 cm)				
Weight (ca. kg) excl. / incl. standard setup solution	21,5 / 23,7	17,6 / 19,8	13,9 / 15,8	12,0 / 13,9
W* x H x D (cm) without setup solution	146,8 x 88,8 x 4,7	124,9 x 76,5 x 4,7	109,3 x 67,7 x 4,7	95,8 x 60,2 x 4,7
W* x H x D (cm) incl. table stand	146,8 x 94,0 x 27,5	124,9 x 81,7 x 27,5	109,3 x 72,9 x 19,5	95,8 x 65,4 x 19,5
VESA support / Kensington lock	300 x 200 / •	300 x 200 / •	300 x 200 / •	300 x 200 / •
Scope of Delivery				
Speaker	integrated	integrated	integrated	integrated
Setup Solution / rotate-able	table stand / •	table stand / •	table stand / •	table stand / •
Remote control (incl. batteries)	Loewe remote stellar & mini (4x AAA) ● / ● (2,5 m, black)		Loewe remote stellar & mini (4x AAA)	
Manual / power cord Others	● / ● (2,5 m, black) welcome box	 ✓ ● (2,5 m, black) welcome box 	 ✓ ● (2,5 m, black) welcome box 	 / (2,5 m, black) welcome box
Optional accessories				
Selection of recommended setup solutions	floor2ceiling stand	floor2ceiling stand	floor2ceiling stand	floor2ceiling stand
and audio systems	floor stand motor stellar	floor stand motor stellar	floor stand motor stellar	floor stand motor stellar
ana aaao systems	floor stand flex	floor stand flex	floor stand flex	floor stand flex
	floor stand universal	floor stand universal	floor stand universal	floor stand universal
	wall mount universal	wall mount universal	wall mount universal	wall mount universal
	wall mount slim 432	wall mount slim 432	wall mount slim 432	wall mount slim 432
	wall mount stellar	wall mount stellar	wall mount stellar	wall mount stellar
	multi.room amp	multi.room amp	multi.room amp	multi.room amp

• = available, • = optional, — = not available * according to panel spec typ. values @ HDR 10%

Technical changes, delivery options, errors and price changes reserved. All product and company names are trademarksTM or registered[®] trademarks of their respective owners. Their use does not imply any affiliation with or endorsement by these companies. Digital services and content (e.g., apps) and server platforms are provided by third parties. Available for download in the App Store. Observe the terms of use of the third party on the device. The provision, availability (including in certain territories), updating and termination of this digital concess on the device are at the sole discretion of the third party. Some services may not be available at the time of purchase of this product. Internet access required. Separate (paid) subscriptions and/or membership required. Ultra HD and HDR availability subject to subscription plan, internet service, device features and content availability.